

Medical Plan Offerings-Aetna 2025*

*Carrier availability is based on client headquartered location, as well as client selection.

Information shown in this document does not include all plan details or changes. Refer to the Carrier Certificate on TriNet (login.TriNet.com).

Disclaimer: © 2025 TriNet Group, Inc. All rights reserved. This communication is for informational purposes only, is not legal, tax or accounting advice, and is not an offer to buy, sell or procure insurance. In the event of any conflict with the official plan documents, the plan documents shall control. Communications and plan documents are subject to the terms, exclusions and limitations prescribed by the applicable insurance carrier certificates. TriNet is the single-employer sponsor of all its benefit plans, which does not include voluntary benefits that are not ERISA-covered group health insurance plans. TriNet reserves the right to amend the benefit plans or change the offerings and deadlines.





Plan Highlights	AETNA ACO 1000 UT	AETNA ACO 2000 UT	AETNA ACO 300 UT	AETNA ACO/HDHP 3500 UT	AETNA HDHP 6350	AETNA Indemnity 1000 NTL
Network Name	Aetna Whole Health Network - Utah	Aetna Managed Choice POS (Open Access)	Not applicable			
Deductible						
Single (In-Network/OON)	\$1,000 / \$3,000	\$2,000 / \$6,000	\$300 / \$1,200	\$3,500 / \$7,000	\$6,350 / \$14,000	\$1,000 / \$1,000
Family (In-Network/OON)	\$2,000 / \$6,000	\$4,000 / \$15,000	\$900 / \$3,600	\$7,000 / \$14,000	\$12,700 / \$28,000	\$2,000 / \$2,000
Out-of-Pocket Max						
Single (In-Network/OON)	\$4,500 / \$9,000	\$6,850 / \$14,000	\$3,000 / \$6,000	\$6,000 / \$13,000	\$6,350 / \$21,000	\$4,500 / \$4,500
Family (In-Network/OON)	\$9,000 / \$18,000	\$13,700 / \$42,000	\$6,000 / \$18,000	\$12,000 / \$26,000	\$12,700 / \$42,000	\$9,000 / \$9,000
Coinsurance (In-Network /OON)	20% / 50%	20% / 50%	10% / 50%	10% / 50%	0% / 50%	20% / 20%
Primary / Specialist	\$25 / \$50	\$30 / \$60	\$20 / \$40	10% after ded / 10% after ded	0% after ded / 0% after ded	20% after ded / 20% after ded
Lab & X-Ray	20% after ded	20% after ded	10% after ded	10% after ded	0% after ded	20% after ded
Urgent Care Visit	\$85	\$85	\$85	10% after ded	0% after ded	20% after ded
Emergency Room Visit	\$350	\$350	\$350	10% after ded	0% after ded	20% after ded
Hospital Outpatient (Facility / Surgery)	20% after ded / 20% after ded	20% after ded / 20% after ded	10% after ded / 10% after ded	10% after ded / 10% after ded	0% after ded / 0% after ded	20% after ded / 20% after ded
Hospital Inpatient	20% after ded	20% after ded	10% after ded	10% after ded	0% after ded	20% after ded
Rx Deductible (Non-Generic)	N/A	N/A	N/A	Integrated w/Med	Integrated w/med	N/A
Prescriptions (Tier 1 / 2 / 3)	\$10 / \$45 / \$70	\$10 / \$45 / \$70	\$10 / \$45 / \$70	\$10 after ded / \$45 after ded / \$70 after ded	0% after ded / 0% after ded / 0% after ded	\$10 / \$45 / \$70




Plan Highlights	Aetna ACO 1000	Aetna ACO 2500	Aetna ACO 6500	Aetna EPO 0	Aetna EPO 1000	Aetna EPO 2000
Network Name	Banner Health Network	Banner Health Network	Banner Health Network	Aetna Elect Choice EPO (Open Access)	Aetna Elect Choice EPO (Open Access)	Aetna Elect Choice EPO (Open Access)
Deductible						
Single (In-Network/OON)	\$1,000 / \$3,000	\$2,500 / \$6,000	\$6,500 / \$15,000	\$0 / Not Covered	\$1,000 / Not Covered	\$2,000 / Not Covered
Family (In-Network/OON)	\$2,000 / \$6,000	\$5,000 / \$12,000	\$13,000 / \$30,000	\$0 / Not Covered	\$2,000 / Not Covered	\$4,000 / Not Covered
Out-of-Pocket Max						
Single (In-Network/OON)	\$5,500 / \$12,000	\$7,500 / \$15,000	\$7,500 / \$25,000	\$3,000 / Not Covered	\$5,000 / Not Covered	\$6,000 / Not Covered
Family (In-Network/OON)	\$11,000 / \$24,000	\$15,000 / \$30,000	\$15,000 / \$50,000	\$6,000 / Not Covered	\$10,000 / Not Covered	\$12,000 / Not Covered
Coinsurance (In-Network /OON)	20% / 50%	20% / 50%	0% / 50%	0% / Not Covered	30% / Not Covered	30% / Not Covered
Primary / Specialist	\$25 / \$50	\$30 / \$60	\$25 / \$65	\$20 / \$40	\$30 / \$60	\$40 / \$80
Lab & X-Ray	20% after ded	20% after ded	0% after ded	\$0	30% after ded	30% after ded
Urgent Care Visit	\$85	\$85	0% after ded	\$85	\$85	\$85
Emergency Room Visit	\$400	\$400	0% after ded	\$350	\$350	\$350
Hospital Outpatient (Facility / Surgery)	20% after ded / 20% after ded	20% after ded / 20% after ded	0% after ded / 0% after ded	0% / \$300	30% after ded / 30% after ded	30% after ded / 30% after ded
Hospital Inpatient	20% after ded	20% after ded	0% after ded	\$300	30% after ded	30% after ded
Rx Deductible (Non-Generic)	N/A	N/A	N/A	N/A	N/A	N/A
Prescriptions (Tier 1 / 2 / 3)	\$10 / \$45 / \$80	\$10 / \$45 / \$80	\$10 / \$45 / \$80	\$10 / \$45 / \$70	\$10 / \$45 / \$70	\$10 / \$45 / \$70



Plan Highlights	Aetna HDHP 3500	Aetna HDHP 3500	Aetna PPO 1000	Aetna PPO 1000	Aetna PPO 2000	Aetna PPO 300
Network Name	Aetna Open Choice PPO	Aetna Managed Choice POS (Open Access)	Aetna Managed Choice POS (Open Access)	Aetna Open Choice PPO	Aetna Managed Choice POS (Open Access)	Aetna Managed Choice POS (Open Access)
Deductible						
Single (In-Network/OON)	\$3,500 / \$7,000	\$3,500 / \$7,000	\$1,000 / \$3,000	\$1,000 / \$3,000	\$2,000 / \$6,000	\$300 / \$1,200
Family (In-Network/OON)	\$7,000 / \$14,000	\$7,000 / \$14,000	\$2,000 / \$6,000	\$2,000 / \$6,000	\$4,000 / \$15,000	\$900 / \$3,600
Out-of-Pocket Max						
Single (In-Network/OON)	\$6,500 / \$13,000	\$6,500 / \$13,000	\$4,500 / \$9,000	\$4,500 / \$9,000	\$6,850 / \$14,000	\$3,000 / \$6,000
Family (In-Network/OON)	\$13,000 / \$26,000	\$13,000 / \$26,000	\$9,000 / \$18,000	\$9,000 / \$18,000	\$13,700 / \$42,000	\$6,000 / \$18,000
Coinsurance (In-Network /OON)	20% / 50%	20% / 50%	20% / 50%	20% / 50%	20% / 50%	10% / 50%
Primary / Specialist	20% after ded / 20% after ded	20% after ded / 20% after ded	\$25 / \$50	\$25 / \$50	\$30 / \$60	\$20 / \$40
Lab & X-Ray	20% after ded	20% after ded	20% after ded	20% after ded	20% after ded	10% after ded
Urgent Care Visit	20% after ded	20% after ded	\$85	\$85	\$85	\$85
Emergency Room Visit	20% after ded	20% after ded	\$350	\$350	\$350	\$350
Hospital Outpatient (Facility / Surgery)	20% after ded / 20% after ded	20% after ded / 20% after ded	20% after ded / 20% after ded	20% after ded / 20% after ded	20% after ded / 20% after ded	10% after ded / 10% after ded
Hospital Inpatient	20% after ded	20% after ded	20% after ded	20% after ded	20% after ded	10% after ded
Rx Deductible (Non-Generic)	Integrated w/med	Integrated w/med	N/A	N/A	N/A	N/A
Prescriptions (Tier 1 / 2 / 3)	\$10 after ded / \$45 after ded / \$70 after ded	\$10 after ded / \$45 after ded / \$70 after ded	\$10 / \$45 / \$70	\$10 / \$45 / \$70	\$10 / \$45 / \$70	\$10 / \$45 / \$70



Plan Highlights	Aetna PPO 3000	Aetna PPO 5000	Aetna PPO 7150	Aetna PPO 7150	Aetna PPO 750
Network Name	Aetna Managed Choice POS (Open Access)	Aetna Managed Choice POS (Open Access)	Aetna Open Choice PPO	Aetna Managed Choice POS (Open Access)	Aetna Managed Choice POS (Open Access)
Deductible					
Single (In-Network/OON)	\$3,000 / \$7,500	\$5,000 / \$10,000	\$7,150 / \$14,000	\$7,150 / \$14,000	\$750 / \$2,250
Family (In-Network/OON)	\$6,000 / \$22,500	\$10,000 / \$30,000	\$14,300 / \$28,000	\$14,300 / \$28,000	\$1,500 / \$4,500
Out-of-Pocket Max					
Single (In-Network/OON)	\$4,500 / \$10,000	\$6,850 / \$20,000	\$7,600 / \$21,000	\$7,600 / \$21,000	\$3,000 / \$8,000
Family (In-Network/OON)	\$9,000 / \$30,000	\$13,700 / \$60,000	\$15,200 / \$42,000	\$15,200 / \$42,000	\$6,000 / \$16,000
Coinsurance (In-Network /OON)	0% / 50%	30% / 50%	0% / 50%	0% / 50%	10% / 50%
Primary / Specialist	\$30 / \$60	\$40 / \$80	\$40 / 0% after ded	\$40 / 0% after ded	\$25 / \$50
Lab & X-Ray	0% after ded	30% after ded	0% after ded	0% after ded	10% after ded
Urgent Care Visit	\$85	\$85	0% after ded	0% after ded	\$85
Emergency Room Visit	\$350	\$350	0% after ded	0% after ded	\$350
Hospital Outpatient (Facility / Surgery)	0% after ded / \$200 after ded	30% after ded / 30% after ded	0% after ded / 0% after ded	0% after ded / 0% after ded	10% after ded / 10% after ded
Hospital Inpatient	\$600 after ded	30% after ded	0% after ded	0% after ded	10% after ded
Rx Deductible (Non-Generic)	N/A	N/A	N/A	N/A	N/A
Prescriptions (Tier 1 / 2 / 3)	\$10 / \$45 / \$70	\$10 / \$45 / \$70	\$10 / \$45 / \$70	\$10 / \$45 / \$70	\$10 / \$45 / \$70



Tri-State





Plan Highlights	Aetna EPO 20 Tri- State	Aetna EPO 2000 Tri-State	Aetna EPO 4000 Tri-State	Aetna EPO 45 Tri- State	Aetna HDHP 3500 Tri-State	Aetna HDHP 6350 Tri-State
Network Name	Aetna Elect Choice EPO (Open Access)	Aetna Managed Choice POS (Open Access)	Aetna Managed Choice POS (Open Access)			
Deductible						
Single (In-Network/OON)	\$1,000 / Not Covered	\$2,000 / Not Covered	\$4,000 / Not Covered	\$0 / Not Covered	\$3,500 / \$7,000	\$6,350 / \$10,000
Family (In-Network/OON)	\$2,000 / Not Covered	\$4,000 / Not Covered	\$8,000 / Not Covered	\$0 / Not Covered	\$7,000 / \$14,000	\$12,700 / \$20,000
Out-of-Pocket Max						
Single (In-Network/OON)	\$5,500 / Not Covered	\$7,000 / Not Covered	\$7,500 / Not Covered	\$5,500 / Not Covered	\$5,500 / \$13,000	\$6,900 / \$15,000
Family (In-Network/OON)	\$11,000 / Not Covered	\$14,000 / Not Covered	\$15,000 / Not Covered	\$11,000 / Not Covered	\$11,000 / \$26,000	\$13,800 / \$30,000
Coinsurance (In-Network /OON)	20% / Not Covered	40% / Not Covered	20% / Not Covered	0% / Not Covered	10% / 40%	0% / 30%
Primary / Specialist	\$20 / \$65	\$30 / \$65	\$40 / \$80	\$45 / \$65	10% after ded / 10% after ded	0% after ded / 0% after ded
Lab & X-Ray	20% after ded	40% after ded	20% after ded	0%	10% after ded	0% after ded
Urgent Care Visit	\$75	\$75	\$75	\$75	10% after ded	0% after ded
Emergency Room Visit	\$400	\$400	\$400	\$400	10% after ded	0% after ded
Hospital Outpatient (Facility / Surgery)	20% after ded / 20% after ded	40% after ded / 40% after ded	20% after ded / 20% after ded	0% / 0%	10% after ded / 10% after ded	0% after ded / 0% after ded
Hospital Inpatient	20% after ded	40% after ded	20% after ded	\$500/day; days 1-5	10% after ded	0% after ded
Rx Deductible (Non-Generic)	\$100/\$300	\$100/\$300	\$100/\$300	\$100/\$300	Integrated w/med	Integrated w/Med
Prescriptions (Tier 1 / 2 / 3)	\$10 after Rx ded / \$55 after Rx ded / \$100 after Rx ded	\$10 after Rx ded / \$55 after Rx ded / \$100 after Rx ded	\$10 after Rx ded / \$55 after Rx ded / \$100 after Rx ded	\$10 after Rx ded / \$55 after Rx ded / \$100 after Rx ded	\$10 after ded / \$55 after ded / \$100 after ded	\$10 after ded / \$55 after ded / \$100 after ded



Plan Highlights	Aetna POS 15 Tri- State	Aetna POS 30 Tri- State	Aetna PPO 1000 Tri- State	Aetna PPO 2000 Tri-State	Aetna PPO 750 Tri- State
Network Name	Aetna Managed Choice POS (Open Access)				
Deductible					
Single (In-Network/OON)	\$0 / \$3,000	\$0 / \$3,000	\$1,000 / \$3,000	\$2,000 / \$5,000	\$750 / \$3,000
Family (In-Network/OON)	\$0 / \$7,500	\$0 / \$7,500	\$2,000 / \$7,500	\$4,000 / \$12,500	\$1,500 / \$7,500
Out-of-Pocket Max					
Single (In-Network/OON)	\$4,000 / \$7,000	\$5,000 / \$9,000	\$7,000 / \$12,000	\$7,000 / \$15,000	\$6,500 / \$12,000
Family (In-Network/OON)	\$8,000 / \$17,500	\$10,000 / \$22,500	\$14,000 / \$30,000	\$14,000 / \$37,500	\$13,000 / \$30,000
Coinsurance (In-Network /OON)	0% / 30%	0% / 30%	20% / 30%-50%	20% / 30%-50%	10% / 30%-40%
Primary / Specialist	\$15 / \$20	\$30 / \$50	\$25 / \$50	\$30 / \$60	\$20 / \$40
Lab & X-Ray	0%	0%	20% after ded	20% after ded	10% after ded
Urgent Care Visit	\$75	\$75	\$75	\$75	\$75
Emergency Room Visit	\$400	\$400	\$350	\$350	\$350
Hospital Outpatient (Facility / Surgery)	0% / \$75	0% / \$75	20% after ded / 20% after ded	20% after ded / 20% after ded	10% after ded / 10% after ded
Hospital Inpatient	\$250/day; days 1-3	\$500/day; days 1-3	20% after ded	20% after ded	10% after ded
Rx Deductible (Non-Generic)	N/A	N/A	N/A	N/A	N/A
Prescriptions (Tier 1 / 2 / 3)	\$10 / \$55 / \$100	\$10 / \$55 / \$100	\$10 / \$55 / \$100	\$10 / \$55 / \$100	\$10 / \$55 / \$100




Missouri





Plan Highlights	AETNA PPO Choice 500 MO	Aetna EPO 1000	Aetna EPO 2000	Aetna HDHP 3500	Aetna PPO 1000	Aetna PPO 7150
Network Name	Aetna Open Choice PPO	Aetna Elect Choice EPO (Open Access)	Aetna Elect Choice EPO (Open Access)	Aetna Open Choice PPO	Aetna Open Choice PPO	Aetna Open Choice PPO
Deductible						
Single (In-Network/OON)	\$500 / \$1,500	\$1,000 / Not Covered	\$2,000 / Not Covered	\$3,500 / \$7,000	\$1,000 / \$3,000	\$7,150 / \$14,000
Family (In-Network/OON)	\$1,000 / \$3,000	\$2,000 / Not Covered	\$4,000 / Not Covered	\$7,000 / \$14,000	\$2,000 / \$6,000	\$14,300 / \$28,000
Out-of-Pocket Max						
Single (In-Network/OON)	\$3,500 / \$7,000	\$5,000 / Not Covered	\$6,000 / Not Covered	\$6,500 / \$13,000	\$4,500 / \$9,000	\$7,600 / \$21,000
Family (In-Network/OON)	\$7,000 / \$14,000	\$10,000 / Not Covered	\$12,000 / Not Covered	\$13,000 / \$26,000	\$9,000 / \$18,000	\$15,200 / \$42,000
Coinsurance (In-Network /OON)	20% / 50%	30% / Not Covered	30% / Not Covered	20% / 50%	20% / 50%	0% / 50%
Primary / Specialist	\$25 / \$50	\$30 / \$60	\$40 / \$80	20% after ded / 20% after ded	\$25 / \$50	\$40 / 0% after ded
Lab & X-Ray	20% after ded	30% after ded	30% after ded	20% after ded	20% after ded	0% after ded
Urgent Care Visit	\$85	\$85	\$85	20% after ded	\$85	0% after ded
Emergency Room Visit	\$350	\$350	\$350	20% after ded	\$350	0% after ded
Hospital Outpatient (Facility / Surgery)	20% after ded / 20% after ded	30% after ded / 30% after ded	30% after ded / 30% after ded	20% after ded / 20% after ded	20% after ded / 20% after ded	0% after ded / 0% after ded
Hospital Inpatient	20% after ded	30% after ded	30% after ded	20% after ded	20% after ded	0% after ded
Rx Deductible (Non-Generic)	N/A	N/A	N/A	Integrated w/med	N/A	N/A
Prescriptions (Tier 1 / 2 / 3)	\$10 / \$45 / \$70	\$10 / \$45 / \$70	\$10 / \$45 / \$70	\$10 after ded / \$45 after ded / \$70 after ded	\$10 / \$45 / \$70	\$10 / \$45 / \$70



South Carolina






Plan Highlights	AETNA HDHP 6350	Aetna EPO 0	Aetna EPO 1000	Aetna EPO 2000	Aetna HDHP 3500	Aetna PPO 1000
Network Name	Aetna Managed Choice POS (Open Access)	Aetna Elect Choice EPO (Open Access)	Aetna Elect Choice EPO (Open Access)	Aetna Elect Choice EPO (Open Access)	Aetna Managed Choice POS (Open Access)	Aetna Managed Choice POS (Open Access)
Deductible						
Single (In-Network/OON)	\$6,350 / \$14,000	\$0 / Not Covered	\$1,000 / Not Covered	\$2,000 / Not Covered	\$3,500 / \$7,000	\$1,000 / \$3,000
Family (In-Network/OON)	\$12,700 / \$28,000	\$0 / Not Covered	\$2,000 / Not Covered	\$4,000 / Not Covered	\$7,000 / \$14,000	\$2,000 / \$6,000
Out-of-Pocket Max						
Single (In-Network/OON)	\$6,350 / \$21,000	\$3,000 / Not Covered	\$5,000 / Not Covered	\$6,000 / Not Covered	\$6,500 / \$13,000	\$4,500 / \$9,000
Family (In-Network/OON)	\$12,700 / \$42,000	\$6,000 / Not Covered	\$10,000 / Not Covered	\$12,000 / Not Covered	\$13,000 / \$26,000	\$9,000 / \$18,000
Coinsurance (In-Network /OON)	0% / 50%	0% / Not Covered	30% / Not Covered	30% / Not Covered	20% / 50%	20% / 50%
Primary / Specialist	0% after ded / 0% after ded	\$20 / \$40	\$30 / \$60	\$40 / \$80	20% after ded / 20% after ded	\$25 / \$50
Lab & X-Ray	0% after ded	\$0	30% after ded	30% after ded	20% after ded	20% after ded
Urgent Care Visit	0% after ded	\$85	\$85	\$85	20% after ded	\$85
Emergency Room Visit	0% after ded	\$350	\$350	\$350	20% after ded	\$350
Hospital Outpatient (Facility / Surgery)	0% after ded / 0% after ded	0% / \$300	30% after ded / 30% after ded	30% after ded / 30% after ded	20% after ded / 20% after ded	20% after ded / 20% after ded
Hospital Inpatient	0% after ded	\$300	30% after ded	30% after ded	20% after ded	20% after ded
Rx Deductible (Non-Generic)	Integrated w/med	N/A	N/A	N/A	Integrated w/med	N/A
Prescriptions (Tier 1 / 2 / 3)	0% after ded / 0% after ded / 0% after ded	\$10 / \$45 / \$70	\$10 / \$45 / \$70	\$10 / \$45 / \$70	\$10 after ded / \$45 after ded / \$70 after ded	\$10 / \$45 / \$70



Plan Highlights	Aetna PPO 2000	Aetna PPO 300	Aetna PPO 3000	Aetna PPO 5000	Aetna PPO 7150	Aetna PPO 750
Network Name	Aetna Managed Choice POS (Open Access)					
Deductible						
Single (In-Network/OON)	\$2,000 / \$6,000	\$300 / \$1,200	\$3,000 / \$7,500	\$5,000 / \$10,000	\$7,150 / \$14,000	\$750 / \$2,250
Family (In-Network/OON)	\$4,000 / \$15,000	\$900 / \$3,600	\$6,000 / \$22,500	\$10,000 / \$30,000	\$14,300 / \$28,000	\$1,500 / \$4,500
Out-of-Pocket Max						
Single (In-Network/OON)	\$6,850 / \$14,000	\$3,000 / \$6,000	\$4,500 / \$10,000	\$6,850 / \$20,000	\$7,600 / \$21,000	\$3,000 / \$8,000
Family (In-Network/OON)	\$13,700 / \$42,000	\$6,000 / \$18,000	\$9,000 / \$30,000	\$13,700 / \$60,000	\$15,200 / \$42,000	\$6,000 / \$16,000
Coinsurance (In-Network /OON)	20% / 50%	10% / 50%	0% / 50%	30% / 50%	0% / 50%	10% / 50%
Primary / Specialist	\$30 / \$60	\$20 / \$40	\$30 / \$60	\$40 / \$80	\$40 / 0% after ded	\$25 / \$50
Lab & X-Ray	20% after ded	10% after ded	0% after ded	30% after ded	0% after ded	10% after ded
Urgent Care Visit	\$85	\$85	\$85	\$85	0% after ded	\$85
Emergency Room Visit	\$350	\$350	\$350	\$350	0% after ded	\$350
Hospital Outpatient (Facility / Surgery)	20% after ded / 20% after ded	10% after ded / 10% after ded	0% after ded / \$200 after ded	30% after ded / 30% after ded	0% after ded / 0% after ded	10% after ded / 10% after ded
Hospital Inpatient	20% after ded	10% after ded	\$600 after ded	30% after ded	0% after ded	10% after ded
Rx Deductible (Non-Generic)	N/A	N/A	N/A	N/A	N/A	N/A
Prescriptions (Tier 1 / 2 / 3)	\$10 / \$45 / \$70	\$10 / \$45 / \$70	\$10 / \$45 / \$70	\$10 / \$45 / \$70	\$10 / \$45 / \$70	\$10 / \$45 / \$70



California





Plan Highlights	Aetna HDHP 3500	Aetna HDHP 3500 Out-of-Area	Aetna HDHP 6350	Aetna HMO 0 CA	Aetna HMO 2000 CA	Aetna HMO Value 30 CA North
Network Name	Aetna Managed Choice POS (Open Access)	Aetna Open Choice PPO	Aetna Managed Choice POS (Open Access)	Standard HMO	Aetna Standard Plan HMO	Aetna Value Network
Deductible						
Single (In-Network/OON)	\$3,500 / \$7,000	\$3,500 / \$7,000	\$6,350 / \$14,000	\$0 / Not Covered	\$2,000 / Not Covered	\$0 / Not Covered
Family (In-Network/OON)	\$7,000 / \$14,000	\$7,000 / \$14,000	\$12,700 / \$28,000	\$0 / Not Covered	\$4,000 / Not Covered	\$0 / Not Covered
Out-of-Pocket Max						
Single (In-Network/OON)	\$6,500 / \$13,000	\$6,500 / \$13,000	\$6,350 / \$21,000	\$4,000 / Not Covered	\$7,000 / Not Covered	\$6,000 / Not Covered
Family (In-Network/OON)	\$13,000 / \$26,000	\$13,000 / \$26,000	\$12,700 / \$42,000	\$8,000 / Not Covered	\$14,000 / Not Covered	\$12,000 / Not Covered
Coinsurance (In-Network /OON)	20% / 50%	20% / 50%	0% / 50%	0% / Not Covered	0% / Not Covered	0% / Not covered
Primary / Specialist	20% after ded / 20% after ded	20% after ded / 20% after ded	0% after ded / 0% after ded	\$20 / \$50	\$40 / \$70	\$30 / \$60
Lab & X-Ray	20% after ded	20% after ded	0% after ded	\$50	\$70	\$60
Urgent Care Visit	20% after ded	20% after ded	0% after ded	\$75	\$100	\$75
Emergency Room Visit	20% after ded	20% after ded	0% after ded	\$350	\$350 after ded	\$350
Hospital Outpatient (Facility / Surgery)	20% after ded / 20% after ded	20% after ded / 20% after ded	0% after ded / 0% after ded	\$0 / \$300	0% / \$300 after ded	0% / \$350
Hospital Inpatient	20% after ded	20% after ded	0% after ded	\$400/day; days 1-3	\$400/day; days 1-5	\$600/day; days 1-3
Rx Deductible (Non-Generic)	Integrated w/med	Integrated w/med	Integrated w/Med	\$150/\$450	\$150/\$450	\$150/\$450
Prescriptions (Tier 1 / 2 / 3)	\$10 after ded / \$45 after ded / \$70 after ded	\$10 after ded / \$45 after ded / \$70 after ded	0% after ded / 0% after ded / 0% after ded	\$15 after Rx ded / \$35 after Rx ded / \$60 after Rx ded	\$15 after Rx ded / \$35 after Rx ded / \$60 after Rx ded	\$15 after Rx ded / \$35 after Rx ded / \$60 after Rx ded



Plan Highlights	Aetna HMO Value 30 CA South	Aetna Indemnity 1000 NTL	Aetna PPO 1000	Aetna PPO 1000 Out-of-Area	Aetna PPO 2000	Aetna PPO 300
Network Name	Aetna Value Network	Not applicable	Aetna Managed Choice POS (Open Access)	Aetna Open Choice PPO	Aetna Managed Choice POS (Open Access)	Aetna Managed Choice POS (Open Access)
Deductible						
Single (In-Network/OON)	\$0 / Not Covered	\$1,000 / \$1,000	\$1,000 / \$3,000	\$1,000 / \$3,000	\$2,000 / \$6,000	\$300 / \$1,200
Family (In-Network/OON)	\$0 / Not Covered	\$2,000 / \$2,000	\$2,000 / \$6,000	\$2,000 / \$6,000	\$4,000 / \$15,000	\$900 / \$3,600
Out-of-Pocket Max						
Single (In-Network/OON)	\$6,000 / Not Covered	\$4,500 / \$4,000	\$4,500 / \$9,000	\$4,500 / \$9,000	\$6,850 / \$14,000	\$3,000 / \$6,000
Family (In-Network/OON)	\$12,000 / Not Covered	\$9,000 / \$8,000	\$9,000 / \$18,000	\$9,000 / \$18,000	\$13,700 / \$42,000	\$6,000 / \$18,000
Coinsurance (In-Network /OON)	0% / Not covered	20% / 20%	20% / 50%	20% / 50%	20% / 50%	10% / 50%
Primary / Specialist	\$30 / \$60	20% after ded / 20% after ded	\$25 / \$50	\$25 / \$50	\$30 / \$60	\$20 / \$40
Lab & X-Ray	\$60	20% after ded	20% after ded	20% after ded	20% after ded	10% after ded
Urgent Care Visit	\$75	20% after ded	\$85	\$85	\$85	\$85
Emergency Room Visit	\$350	20% after ded	\$350	\$350	\$350	\$350
Hospital Outpatient (Facility / Surgery)	0% / \$350	20% after ded / 20% after ded	20% after ded / 20% after ded	20% after ded / 20% after ded	20% after ded / 20% after ded	10% after ded / 10% after ded
Hospital Inpatient	\$600/day; days 1-3	20% after ded	20% after ded	20% after ded	20% after ded	10% after ded
Rx Deductible (Non-Generic)	\$150/\$450	N/A	N/A	N/A	N/A	N/A
Prescriptions (Tier 1 / 2 / 3)	\$15 after Rx ded / \$35 after Rx ded / \$60 after Rx ded	\$10 / \$45 / \$70	\$10 / \$45 / \$70	\$10 / \$45 / \$70	\$10 / \$45 / \$70	\$10 / \$45 / \$70



Plan Highlights	Aetna PPO 3000	Aetna PPO 5000	Aetna PPO 7150	Aetna PPO 7150 Out-of-Area	Aetna PPO 750
Network Name	Aetna Managed Choice POS (Open Access)	Aetna Managed Choice POS (Open Access)	Aetna Managed Choice POS (Open Access)	Aetna Open Choice PPO	Aetna Managed Choice POS (Open Access)
Deductible					
Single (In-Network/OON)	\$3,000 / \$7,500	\$5,000 / \$10,000	\$7,150 / \$14,000	\$7,150 / \$14,000	\$750 / \$2,250
Family (In-Network/OON)	\$6,000 / \$22,500	\$10,000 / \$30,000	\$14,300 / \$28,000	\$14,300 / \$28,000	\$1,500 / \$4,500
Out-of-Pocket Max					
Single (In-Network/OON)	\$4,500 / \$10,000	\$6,850 / \$20,000	\$7,600 / \$21,000	\$7,600 / \$21,000	\$3,000 / \$8,000
Family (In-Network/OON)	\$9,000 / \$30,000	\$13,700 / \$60,000	\$15,200 / \$42,000	\$15,200 / \$42,000	\$6,000 / \$16,000
Coinsurance (In-Network /OON)	0% / 50%	30% / 50%	0% / 50%	0% / 50%	10% / 50%
Primary / Specialist	\$30 / \$60	\$40 / \$80	\$40 / 0% after ded	\$40 / 0% after ded	\$25 / \$50
Lab & X-Ray	0% after ded	30% after ded	0% after ded	0% after ded	10% after ded
Urgent Care Visit	\$85	\$85	0% after ded	0% after ded	\$85
Emergency Room Visit	\$350	\$350	0% after ded	0% after ded	\$350
Hospital Outpatient (Facility / Surgery)	0% after ded / \$200 after ded	30% after ded / 30% after ded	0% after ded / 0% after ded	0% after ded / 0% after ded	10% after ded / 10% after ded
Hospital Inpatient	\$600 after ded	30% after ded	0% after ded	0% after ded	10% after ded
Rx Deductible (Non-Generic)	N/A	N/A	N/A	N/A	N/A
Prescriptions (Tier 1 / 2 / 3)	\$10 / \$45 / \$70	\$10 / \$45 / \$70	\$10 / \$45 / \$70	\$10 / \$45 / \$70	\$10 / \$45 / \$70



Out-Of-Area





Plan Highlights	AETNA Indemnity 1000 NTL	Aetna HDHP 3500	Aetna PPO 1000	Aetna PPO 7150
Network Name	Not applicable	Aetna Open Choice PPO	Aetna Open Choice PPO	Aetna Open Choice PPO
Deductible				
Single (In-Network/OON)	\$1,000 / \$1,000	\$3,500 / \$7,000	\$1,000 / \$3,000	\$7,150 / \$14,000
Family (In-Network/OON)	\$2,000 / \$2,000	\$7,000 / \$14,000	\$2,000 / \$6,000	\$14,300 / \$28,000
Out-of-Pocket Max				
Single (In-Network/OON)	\$4,500 / \$4,500	\$6,500 / \$13,000	\$4,500 / \$9,000	\$7,600 / \$21,000
Family (In-Network/OON)	\$9,000 / \$9,000	\$13,000 / \$26,000	\$9,000 / \$18,000	\$15,200 / \$42,000
Coinsurance (In-Network /OON)	20% / 20%	20% / 50%	20% / 50%	0% / 50%
Primary / Specialist	20% after ded / 20% after ded	20% after ded / 20% after ded	\$25 / \$50	\$40 / 0% after ded
Lab & X-Ray	20% after ded	20% after ded	20% after ded	0% after ded
Urgent Care Visit	20% after ded	20% after ded	\$85	0% after ded
Emergency Room Visit	20% after ded	20% after ded	\$350	0% after ded
Hospital Outpatient (Facility / Surgery)	20% after ded / 20% after ded	20% after ded / 20% after ded	20% after ded / 20% after ded	0% after ded / 0% after ded
Hospital Inpatient	20% after ded	20% after ded	20% after ded	0% after ded
Rx Deductible (Non-Generic)	N/A	Integrated w/med	N/A	N/A
Prescriptions (Tier 1 / 2 / 3)	\$10 / \$45 / \$70	\$10 after ded / \$45 after ded / \$70 after ded	\$10 / \$45 / \$70	\$10 / \$45 / \$70